

















www.nexuscollection.com









A collection that transcends the ordinary

Infusion of Form And Function

Ultimate ergonomic comfort eclipses with Phantom's contemporary curves, transpiring into a multifunctional chair that stands out yet blends into almost any environment. Structurally sound and well-endowed with excellent design, Phantom effortlessly fits into modern office settings – from meeting areas, breakout spaces and executive rooms, this chair complements workspaces with a sophisticated touch.

phantom

A Perfect Fit For Every Space

With excellent back support, Phantom elevates comfort further with its upholstered seat, seat back and arm rests. In lounges and public spaces, the cantilever base versions can be configured to form a specific seating landscape. A variety of upholstery colours along with matching Phantom coffee tables make room for total design versatility.







Leather Series

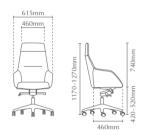
— |

Fabric Series



PT6610L-16 Presidential high back

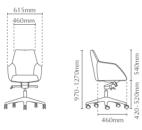
AB16 aluminium base
 MH106 rotary point synchronized mechanism (multi-locking)





PT6611L-16 Presidential medium back

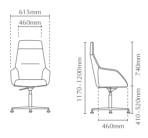
AB16 aluminium base
 MH106 rotary point synchronized mechanism (multi-locking)





PT6610F-15 Presidential high back

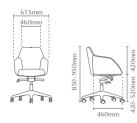
AB15 4 pronged aluminium base with stud
 MH101 ball motion mechanism





PT6612L-16 Executive low back

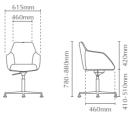
AB16 aluminium base
 MH106 rotary point synchronized mechanism (multi-locking)





PT6612F-15 Executive low back

AB15 4 pronged aluminium base with stud
 MH101 ball motion mechanism





|___

|

PT6611F-15 Presidential medium back

AB15 4 pronged aluminium base with stud
 MH101 ball motion mechanism



Leather Series


_ |

— |

Coffee Table Series

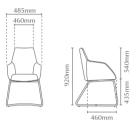


PT6611L-91C Presidential medium back





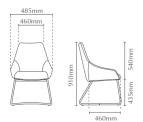
PT6612L-91C Executive low back - 91C chrome cantilever base



Fabric Series

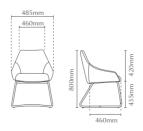


PT6621F-91E Presidential medium back - 91E epoxy cantilever base





PT6622F-91E Executive low back - 91E epoxy cantilever base





CTR2001-100C

- 100C chrome coffee table base





CTR2002-102C

- 102C chrome coffee table base





|___

|

- CTR2001-100E
- 100E epoxy coffee table base





- CTR2002-102E
- 102E epoxy coffee table base



Leather Series

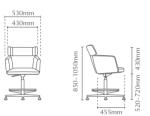
_ |

Leather Series



PT6631L-15RH Presidential medium back

 AB15 4 pronged aluminium base with stud, chrome high gas lift & footrest ring
 MH101 ball motion mechanism

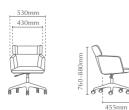


Fabric Series



PT6631F-16 Presidential medium back

- AB16 aluminium base - MH102 lift up & down mechanism





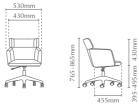
PT6631L-15 Presidential medium back

AB15 4 pronged aluminium base with stud & chrome gas lift
MH101 ball motion mechanism



PT6631F-32 Presidential medium back

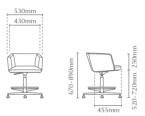
- PB32 polypropylene base - MH102 lift up & down mechanism





PT6632L-15RH Executive low back

 AB15 4 pronged aluminium base with stud, chrome high gas lift & footrest ring
 MH101 ball motion mechanism

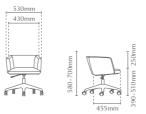


Fabric Series



PT6632F-16 Executive low back

- AB16 aluminium base - MH102 lift up & down mechanism

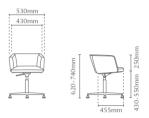




|

PT6632L-15 Executive low back

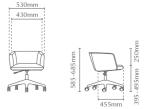
 AB15 4 pronged aluminium base with stud & chrome gas lift
 MH101 ball motion mechanism





PT6632F-32 Executive low back

- PB32 polypropylene base - MH102 lift up & down mechanism



Specifications



b Under Seat

Bottom

recycled

seat.

material is

polypropylene

cover made of


secured to the

a Moulded Foam

High density polyurethane moulded foam with fire retardant feature gives the seat flexibility to conform to the user's seating posture. **C** 5 Pronged Base Nylon base that

comes with matching 50mm nylon castors.







Sleek curved armrests provide solid support. (Pic 1, 2, 3)

5 Pronged Base

5 pronged base in either die-cast polished aluminium or nylon finish generates a highly sophisticated ambience while providing strong stability. (Pic 4, 5)

4 Pronged Base


4 pronged base in die-cast polished aluminium finish generates a highly sophisticated ambience while providing strong stability. (Pic 6, 7, 8)

Nylon Castors or Stud

50mm or 60mm nylon dual-wheel castors and studs are designed for smooth gliding and also to reduce floor scratches. (Pic 9, 10, 11, 12, 13)

Footrests Ring

The polished aluminium base that comes with a chrome footrest ring provides a better and more comfortable sitting position. (Pic 14)



Fine Stitches: Fine stitching and quality workmanship result in superior cushion support.

Rotary Point Synchronized Mechanism

Multi-locking mechanism comes with seat height adjustment and revolving tension control function. (Pic 15, 16)

Ball Motion Mechanism

With the ball motion mechanism, users are able to sit dynamically. The chair moves as if you are sitting on a ball. Through stabilizing the user's body muscles, the body is kept in balance. (Pic 17)

Lift Up & Down Mechanism

Metal mechanism with lift up & down functions come with pneumatic cylinder. (Pic 18) $\,$

Height Adjustable Pneumatic Cylinder

Imported heavy duty pneumatic cylinder is designed with safety and durability features, allowing for height adjustment of the chair to suit each user's physique. (Pic 19, 20)